



INSTRUCTION MANUAL FOR CHIRALPAK® ZWIX(+) and CHIRALPAK® ZWIX(-)

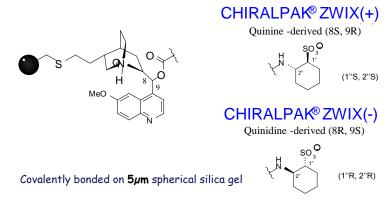
Semi-Preparative Columns

Please read this instruction sheet completely before using these columns

Column Description

 \Rightarrow Quinine combined with (S,S)-ACHSA^(*) for CHIRALPAK[®] ZWIX(+), \Rightarrow Quinidine combined with (R,R)-ACHSA^(*) for CHIRALPAK[®] ZWIX(-), Packing composition:

⇒ Both of the chiral selectors are immobilized on **5µm** silica-gel.



(*) trans-2-aminocyclohexanesulfonic acid (ACHSA)

Shipping solvent: 100% Methanol

All columns have been pre-tested before packaging. Test parameters and results, as well as the Column Lot Number, are included on a separate (enclosed) page.

Operating Recommendations

	150 x 10 mm i.d. 250 x 10 mm i.d.	150 x 21 mm i.d. 250 x 21 mm i.d.		
Flow rate direction	As indicated on the column label			
Flow rate range	2 to 6 ml/min	8 to 24 ml/min		
Temperature range	5	to 45°C		

- □ Pressure drop over the column should be maintained <150 Bar (2100psi) for maximum column life time.
- Samples should be filtered through a membrane filter of approximately 0.5 μm porosity.
- Mobile phases should be filtered through an appropriate filtration membrane.

Operating Procedure

CHIRALPAK® ZWIX(+) and CHIRALPAK® ZWIX(-) are zwitterionic chiral stationary phases developed mainly for chiral separations of free amino acids. They exhibit remarkable stereoselectivity for zwitterionic molecules, especially amino acids and peptides, without derivatization.

CHIRALPAK® ZWIX(+) and CHIRALPAK® ZWIX(-) columns are compatible for use in LC-MS detection. The suitability of the mobile phase systems to MS detection/identification makes the chromatographic method from the zwitterionic columns extremely valuable in analyzing numerous amino acids which are deficient of chromophors for UV detection.

Owing to the feature of pseudo-enantiomers of the two chiral selectors, the elution order of enantiomers can be systematically reversed on $CHIRALPAK^{(g)}ZWIX(+)$ and $CHIRALPAK^{(g)}ZWIX(-)$, although their column performance may not be exactly equal towards each analyte.

They are compatible with all common HPLC solvents (e.g. methanol, acetonitrile, tetrahydrofuran, water).

Practical Method Development Scheme / Analytical Column

In zwitterionic mode, the mobile phase should provide efficient solvation to all the ionized species involved in the double ion-exchange equilibria. This requires the consequent proton activities of the mobile phase media.

*Bulk mobile phase:

- Owing to its pronounced protic properties, <u>MeOH is an essential mobile phase component for chiral separations on CHIRALPAK® ZWIX(+) and CHIRALPAK®ZWIX(-).</u>
- To adjust the eluting strength and separation degree, MeOH can be mixed with acetonitrile (ACN) or THF at various proportions (preferably with MeOH ≥ 20%, v/v) as the bulk stationary phase. Higher MeOH contents lead to decrease in retention time of zwitterionic compounds.
- Addition of a low percentage of water (e.g. 2%) to the mobile phase has no detrimental effect on enantio-selectivity. On the contrary, this gives the benefits of improving MS detection, increasing sample solubility (avoiding on-line precipitation) and reducing peak tailing when working with relatively low amount of MeOH in the mobile phase.

Additives:

- ❖ Due to the intra-molecular counterion effect of the chiral selectors, the combined presence of acidic and basic additives in eluent is necessary. The additive pair of formic acid (FA)-diethyl amine (DEA) at 50mM-25mM is proved to be versatile for operating the zwitterionic CSPs. They contribute to the proton activity of mobile phase as well.
- For fully LC-MS compatible conditions, FA/DEA can be replaced by FA/ammonium formate or a mixture of FA/ammonia. For MS applications, we would recommend the following starting conditions:
 - 25mM FA + 25mM ammonium formate in MeOH/ H_2O 98:2 (v/v).

STARTING CONDITIONS (standard LC) / Analytical Column

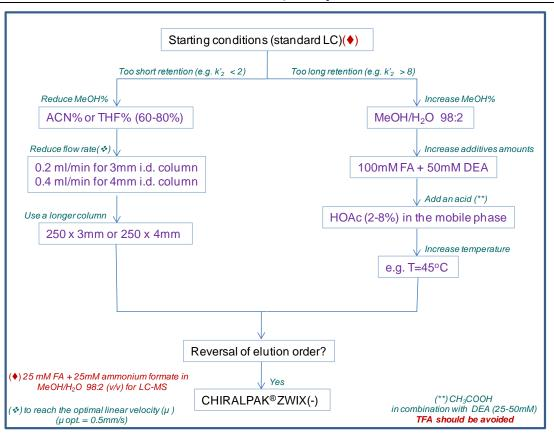
- Mobile Phases: (1). MeOH / ACN / H_2O 49:49:2 (v/v/v) 50mM FA + 25mM DEA(*)
 - (2). MeOH / THF / H_2O 49:49:2 (v/v/v) 50mM FA + 25mM DEA $^{(*)}$

(*) Add 1.9ml of formic acid and 2.6ml of diethyl amine to 1L of bulk mobile phase.

Column and flow rate: CHIRALPAK® ZWIX(+) 150 x 3mm i.d. / 0.4-0.5 ml/min or 150 x 4mm i.d. / 0.8-1.0 ml/min

❖ Temperature: 25°C

OPTIMIZATION STEPS / Analytical Column



Column Care / Maintenance

Starting:

Before initial use, a 10×250 column should be equilibrated with 300mL of the mobile phase; a 20×250 column should be equilibrated with 1.2 Liters of the mobile phase.

Cleaning:

100% MeOH and 100% ACN can be used to wash the column. Mixtures of these solvents with H_2O (50:50, v/v) may also be efficient.



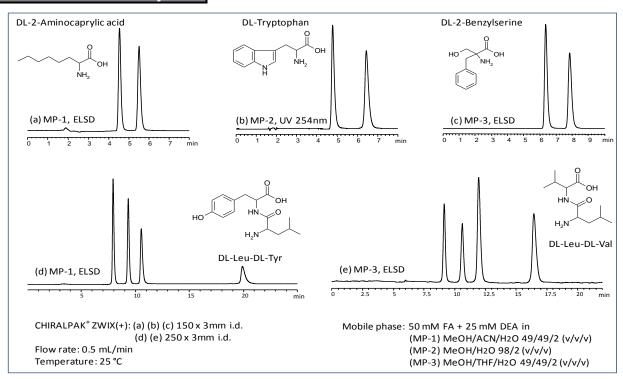
We recommend flushing the column with 100% MeOH before storage: (10 x 250 300mL; 20 x 250 1.2 Liters) The column can be stored at room temperature.

Operating this column in accordance with the guidelines outlined here will result in a long column life.

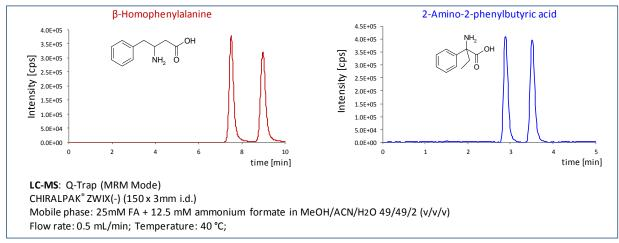
Examples of Chiral Separations for Standard Amino Acids

Column: CHIRALPAK® ZWIX(+) / 250 x 3mm i.d.								
Mobile phase: MeOH/ACN/H ₂ O 49:49:2 (50mM FA + 25mM DEA); 0.5ml/min; 25°C								
Amino acid	t ₁ (min)	t ₂ (min)	α	Rs	Elution order	Detection		
Leucine	7.3	8.9	1.36	5.1	L/D	ELSD		
Methionine	8.9	10.0	1.19	3.6	L/D	ELSD		
Phenylalanine	7.9	9.1	1.24	4.1	L/D	ELSD		
Proline	6.6	9.8	1.86	12.0	L/D	ELSD		
Tyrosine	9.3	11.2	1.29	4.1	L/D	UV 230		
Threonine	9.1	10.9	1.29	3.5	L/D	ELSD		
Valine	7.3	8.8	1.34	4.8	L/D	ELSD		

Examples of Chiral Analyses



LC-MS applications



⇒ If you have any questions about the use of these columns, or encounter a problem, contact:

In the USA: questions@chiraltech.com or call 800-6-CHIRAL In the EU: cte@chiral.fr or call +33 (0)3 88 79 52 00

In India: chiral@chiral.daicel.com or call +91-40-2338-3700

Locations:

North/Latin America

Chiral Technologies. Inc. 800 North Five Points Road West Chester, PA 19380 800 6 CHIRAL Tel: 610-594-2100

Fax: 610-594-2325 chiral@chiraltech.com www.chiraltech.com

Europe

Chiral Technologies Europe Parc d'Innovation Bd Gonthier d'Andernach 67400 Illkirch Cedex, France Tel: +33-388-795-200 Fax: +33-388-667-166

cte@chiral.fr www.chiral.fr

India

Daicel Chiral Technologies (India) Pvt. Ltd. Lab No. 4A, Phase III IKP Knowledge Park Genome Valley, Turkapally, Shameerpet, Ranga Reddy Dist. Hyderabad-500 078, Telangana Tel: +91-40-2338-3700

Fax: +91-40-2348-0104 chiral@chiral.daicel.com